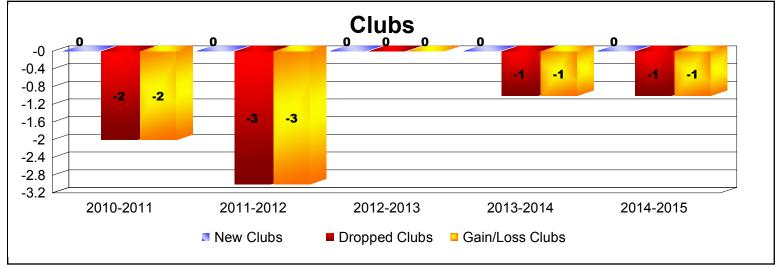
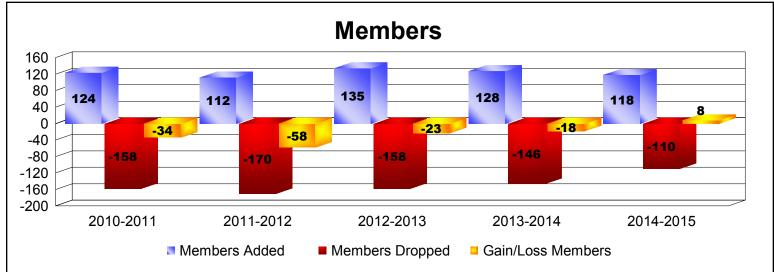
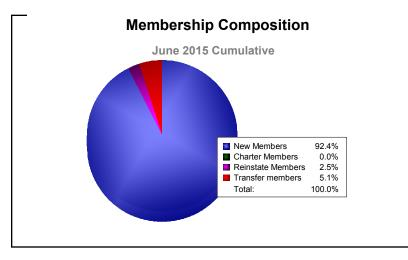
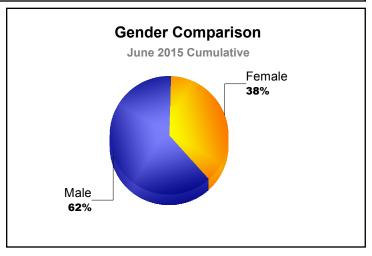
District A 5 ONTARIO As of June 2015 Cumulative

| Year | New Clubs | Dropped Clubs | Gain/ Loss Clubs | New Members | Charter Members | Reinstate Members | Transfer Members | Total Member Added | Total Members Dropped | Gain/ Loss Members |
|-----------|--------------|------------------|------------------------|----------------|--------------------|----------------------|---------------------|--------------------------|-----------------------------|--------------------------|
| 2010-2011 | 0 | -2 | -2 | 103 | 0 | 6 | 15 | 124 | -158 | -34 |
| 2011-2012 | 0 | -3 | -3 | 92 | 0 | 6 | 14 | 112 | -170 | -58 |
| 2012-2013 | 0 | 0 | 0 | 109 | 0 | 12 | 14 | 135 | -158 | -23 |
| 2013-2014 | 0 | -1 | -1 | 107 | 1 | 7 | 13 | 128 | -146 | -18 |
| 2014-2015 | 0 | -1 | -1 | 109 | 0 | 3 | 6 | 118 | -110 | 8 |
| Average | 0 | -1 | -1 | 104 | 0 | 7 | 12 | 123 | -148 | -25 |









MBR0065 Page 1 of 2 7/23/2015 9:08:07AM

District A 5 QUEBEC As of June 2015 Cumulative

| Year | New Clubs | Dropped Clubs | Gain/ Loss Clubs | New Members | Charter Members | Reinstate Members | Transfer Members | Total Member Added | Total Members Dropped | Gain/ Loss Members |
|-----------|--------------|------------------|------------------------|----------------|--------------------|----------------------|---------------------|--------------------------|-----------------------------|--------------------------|
| 2010-2011 | 0 | 0 | 0 | 0 | 0 | 0 | 0 | 0 | -1 | -1 |
| 2011-2012 | 0 | 0 | 0 | 0 | 0 | 0 | 0 | 0 | 0 | 0 |
| 2012-2013 | 0 | 0 | 0 | 0 | 0 | 0 | 0 | 0 | -2 | -2 |
| 2013-2014 | 0 | 0 | 0 | 0 | 0 | 0 | 0 | 0 | 0 | 0 |
| 2014-2015 | 0 | 0 | 0 | 0 | 0 | 0 | 0 | 0 | 0 | 0 |
| Average | 0 | 0 | 0 | 0 | 0 | 0 | 0 | 0 | -1 | -1 |

